

The "FR02 Series" is a 0.2mm pitch, top-and-bottom surface connection type FPC connector for space-saving of hand-held devices such as smartphones and tablet PCs.

Features

■0.2mm pitch, 0.82mm height, and 3.0mm depth, space-saving FPC connector.

Applicable FPC thickness 0.2mm \pm 0.03mm, top-and-bottom surface connection type, rear flip type FPC connector.

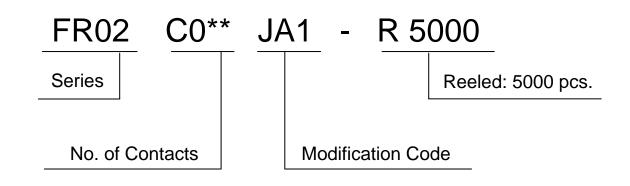
- ■LIF (Low Insertion Force) structure temporarily holds FPC in place.
- ■Tapered guides in the insertion area for improved FPC insertion guidance.
- ■Good operational feeling is provided during actuator operation.
- ■Board pattern traces are possible under the connector excluding terminal area.
- With a structure that prevents the actuator from coming off during actuator operation.
- ■Pb-free, halogen-free compliant product.
- Ni barrier prevents solder wicking.

General Specifications

 No. of Contacts: 23, 41, 51, and 61 positions
Contact Resistance (top connection, bottom connection): Odd pin count: initial 120m Ω max., 140m Ω max. after test Even pin count: initial 100m Ω max., 120m Ω max. after test
Dielectric Withstanding Voltage: AC250V per minute max.
Operating Temperature: -40 Deg. C + 85 Deg. C
Durability: 20 mating cycles Rated Current: AC, DC each 0.25A per terminal
Rated Voltage: AC, DC each 50V per terminal
Applicable FPC Thickness: 0.2mm ± 0.03mm
Pitch: 0.2mm staggered pitch Materials and Finishes

Components	Material and Finish
Housing	Heat resistant plastic (Black, halogen-free)
Actuator	Heat resistant plastic (White, halogen-free)
Contact	Copper alloy, Au plating over Ni
	Au0.1µm min.

Ordering Information



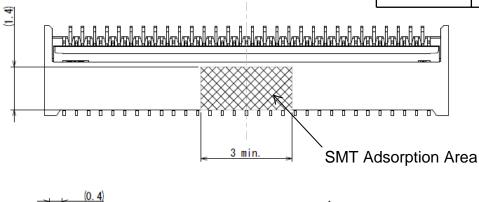
No. of Contacts	Development Status	
23	Now in mass-production	
41	Now in mass-production	
51	Now in mass-production	
61	Now in mass-production	

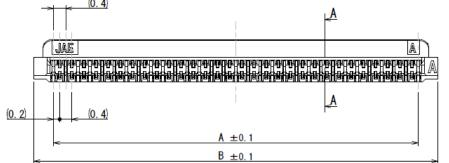
Connector Dimensions

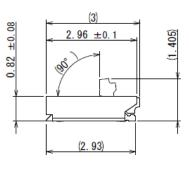
Unit: mm

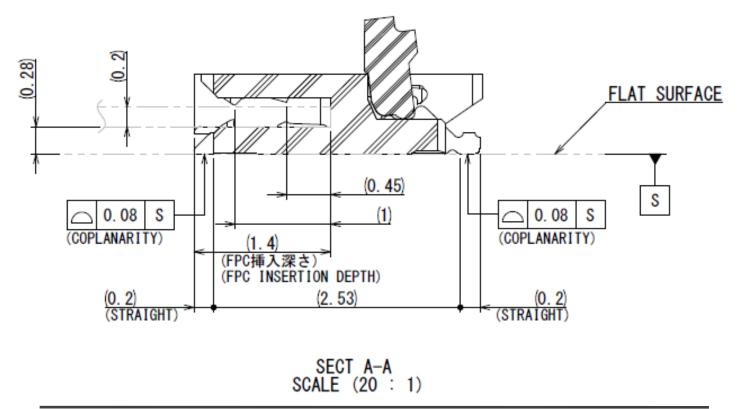
Part Number	SJ Drawing
FR02C0**JA1	SJ113749

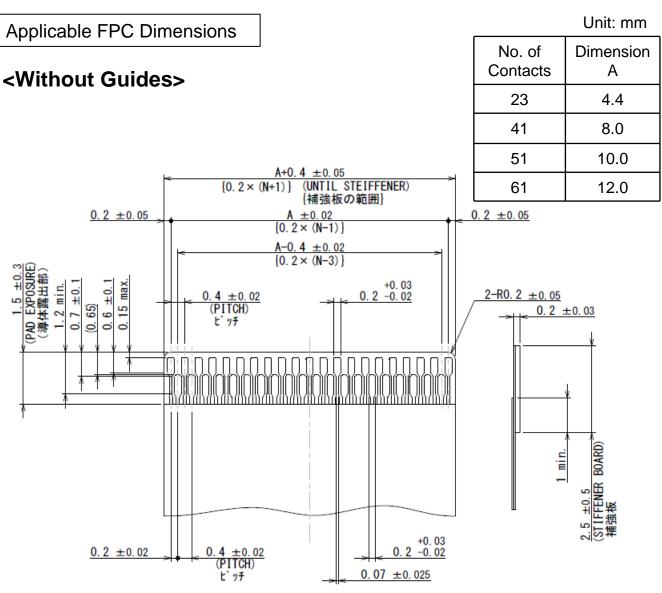
No. of Contacts	Dimension A	Dimension B
23	4.4	5.7
41	8.0	9.3
51	10.0	11.3
61	12.0	13.3





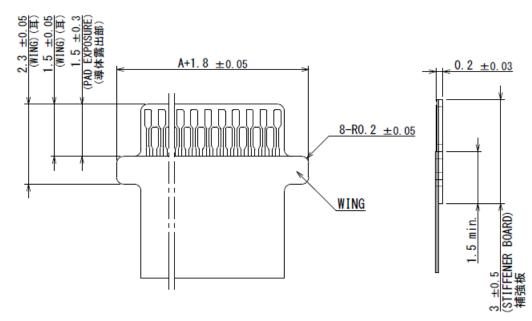




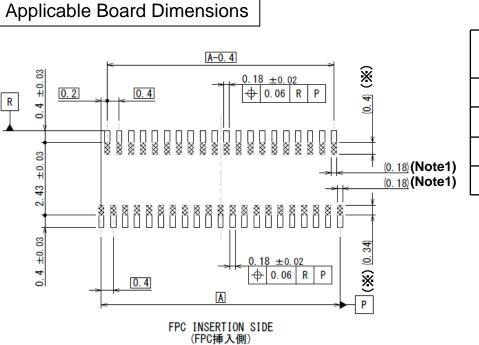


<With Guides>

The guide structure enables visual confirmation of complete FPC mating and prevents misaligned mating.



Unit: mm



No. of Contacts	Dimension A
23	4.4
41	8.0
51	10.0
61	12.0

(Note 1) Board pattern is prohibited in this area shown excluding the pad where each range touches and the pattern electrically connected.

Related Documents	
Product Drawing	SJ113749
Packaging Drawing	SJ113750
Specifications	JACS-10807-0
Handling Instructions	JAHL-10807

Notice:

1. The values specified in this brochure are only for reference. The products and their specifications are subject to change without notice. Contact our sales staff for further information before considering or ordering any of our products. For purchase, a product specification must be agreed upon.

2. Users are requested to provide protection circuits and redundancy circuits to ensure safety of the equipment, and sufficiently review the suitability of JAE's products to the equipment.

3. The products presented in this brochure are designed for the uses recommended below.

We strongly suggest you contact our sales staff when considering use of any of the products in any other way than the recommended applications or for a specific use that requires an extremely high reliability.

(1) Applications that require consultation:

(i) Please contact us if you are considering use involving a quality assurance program that you specify or that is peculiar to the industry, such as:

Automotive electrical components, train control, telecommunications devices (mainline), traffic light control, electric power, combustion control, fire prevention or security systems, disaster prevention equipment, etc.

(ii) We may separately give you our support with a quality assurance program that you specify, when you think of a use such as :

Aviation or space equipment, submarine repeaters, nuclear power control systems, medical equipment for life support, etc.

(2) Recommended applications include:

Computers, office appliances, telecommunications devices (terminals, mobile units), measuring equipment, audiovisual equipment, home electric appliances, factory automation equipment, etc

Japan Aviation Electronics Industry, Limited

Product Marketing Division Aobadai Building, 3-1-19, Aobadai, Meguro-ku, Tokyo 153-8539 Phone: +81-3-3780-2882 FAX: +81-3-3780-2946

* The specifications in this brochure are subject to change without notice. Please contact JAE for information.